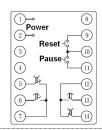


Specification

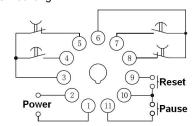
opecification		
Model	CAS2-S24MT□□	CAS2-S24HT□□
Rated Supply Voltage	AC24V, 36V, 110V, 220V, 380V 50Hz, DC24V(Operating voltage fluctuation range: 85% to 110% Ue)	
Time range	0.01s~990h, 0.01s~9990h, 0.01s~99990h	
Repetitive error	The range of time delay>1s, Er≤1%, The range of time delay<1S, Dr≤50ms	
Operating mode	Power on delay	
Contact	2C time delay	
Rated Load of the Contact	3A AC220V(Resistive)	
Electrical Life	100000 operations min. (3 A at 250 VAC/30 VDC, resistive load)	
Ambient Temperature	-5℃~40℃	
Ambient Humidity	If the ambient temperature is 20 $^\circ$ C, the RH $\!\!\leq\!$ 90%, if the ambient temperature is 40 $^\circ$ C, the RH $\!\!\leq\!$ 50%.	
Altitude	≤2000m	
Installation	Flush mounting, Surface mounting, 35mm DIN Rail mounting	

Wiring Diagram operation time sequence

CAS2 Flush mounting

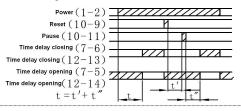


CAS2 Surface mounting

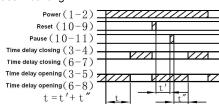


Operation time sequence

CAS2 Flush mounting

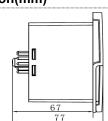


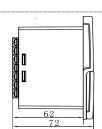
CAS2 Surface mounting

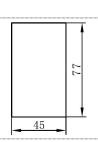


Dimension(mm) and Installation(mm)









Application(Samples as CAS2)

